The VFA is the principle accountability framework for community colleges with measures defined to encompass the full breadth of the community college mission and the diversity of students' goals and educational experiences. The mission-appropriate measures determine how well community colleges are serving students; provide colleges the ability to identify problems and set goals for institutional improvement; and be properly accountable to stakeholders.

The includes the data that colleges are required to report and share publicly. Listed below are the contents of this report.

Green River College (Auburn, WA)

VFA Data Collection Cycle 2019

- Overview of VFA's Cohorts & Outcomes

STUDENT PROGRESS & OUTCOMES (SPO)

SPO Timeframes

The SPO measures are reported for students from two timeframes:

• TWO YEAR

SPO: SIX-YEAR OUTCOMES MEASURES (unduplicated; hierarchical)

- Completed certificate, associates, or bachelor's degree (with and without transfer)
- Transfer (no award)
- · Persistence: still enrolled
- Left with > or = 30 credits; Left with < 30 credits

SPO: DEVELOPMENTAL EDUCATION PROGRESS MEASURES

• SIX YEAR

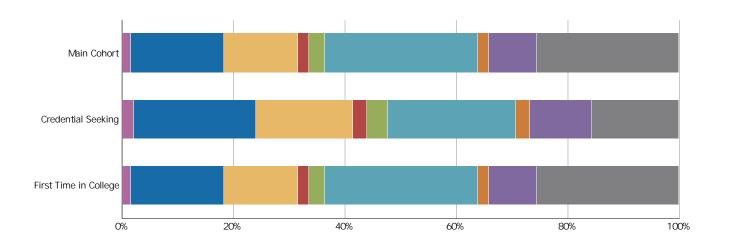
SPO Student Cohort Types

Colleges are also required to report the SPO measures for three types of student groups:

A. Main Cohort

SPO: TWO-YEAR PROGRESS MEASURES

Outcomes by the end of Six Years by Cohort Type



Outcomes	Main Cohort	Credential Seeking	First Time in College
Cohort Count	1,601	1,216	1,601
Bachelor's	1.7%	2.2%	1.7%
Associate (Transfer)	16.6%	21.8%	16.6%
Associate (No Transfer)	13.3%	17.4%	13.3%
Certificate (Transfer)	1.9%	2.5%	1.9%
Certificate (No Transfer)	2.9%	3.9%	2.9%
No Award (Transfer)	27.4%	22.9%	27.4%
Still Enrolled	2.1%	2.4%	2.1%
Left with > or = 30 credits	8.6%	11.3%	8.6%
Left with < 30 credits	25.5%	15.6%	25.5%

Cohort Types

- A. Main Cohort: fall entering, first time at *reporting* college; "all students"
- B. Credential Seeking: earned 12 credits by end of year two
- C. First Time in College: fall entering, first time in college
- *Students could be in more than one cohort type.

Six-Year Outcomes Measures

These measures report nine potential outcomes for the students in the cohort ranging from receipt of a credential (with and without transfer) to left the college.

Each student in the cohort is counted in only one of the Six-Year Outcomes and the sum of all of the outcomes will total 100% of the cohort.

- Unduplicated
- Hierarchical
- Achieved by the end of six years
- Credentials earned at the **reporting** college

VFA Cohort Year: Fall Students 2012

Comparison of the college's IPEDS (federal) graduation rate to the college's VFA Six-Year Outcomes

Federal Grad Rate (IPEDS) Compared to VFA Outcomes (by VFA full-time and part-time students)	Federal Grad Rate (IPEDS) Compared to VFA Outcomes (by VFA full-time students)
VFA First Time in College	
*VFA Total Earned Awards = Bachelor's degrees and associate degrees and c	ertificates.

Federal Graduation Rate Cohort:

VFA Cohort Types:

- Main Cohort: fall entering, first time at **reporting** institution, "all students".
- Credential Seeking: fall entering, earned 12 credits by end of year two.
 First Time in College: fall entering, first time in any post-secondary institution.

All VFA Colleges Federal Cohort Year: Fall Students 2011, Fall Students 2012

VFA Cohort Year: Fall Students 2012

All VFA college's comparison of IPEDS (federal) graduation rate to VFA Six -Year Outcomes

Federal Grad Rate (IPEDS) Compared to VFA Outcomes

Cc	oho	rt	Ιy	pes	S			
			_					


A. Main Cohort: fall entering, first time

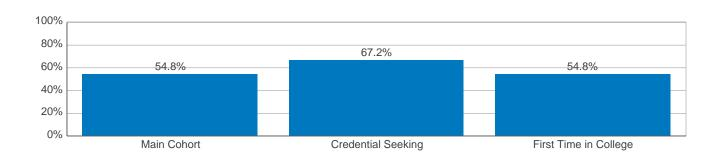
Percent of students in cohort that were referred/placed into developmental English

Developmental need is broken down further into three levels of need, below college level.

Main Cohort	
	A. Main Cohort: fall entering, first time
	The constitution of the constitution
	These outcomes answer the question: – What percentage of students in the

	Main Cohort	Credential Seeking	First Time in College
Dev Need Count	999	786	999





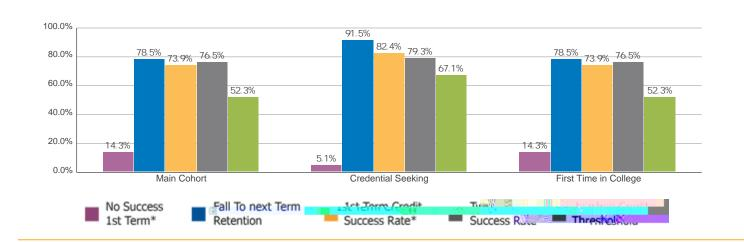
Cohort Types

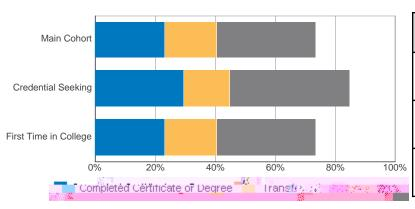
- A. Main Cohort: fall entering, first time at *reporting* college; "all students"
- B. Credential Seeking: earned 12 credits by end of year two
- C. First Time in College: fall entering, first time in college
- *Students could be in more than one cohort type.

Any Developmental

Students represented by these data needed developmental education in math, English, reading, or any combination of these subjects. This is an unduplicated count of the students in each of the cohorts that were not college ready (needed developmental education).

^{*}This college uses a grade of C to define success.





	Two Year Cohort Count	Completed	Transferred	Still Enrolled
Main Cohort	1,566	23.1%	17.3%	33.2%
Credential Seeking	1,220	29.6%	15.2%	40.2%
First Time in College	1,566	23.1%	17.3%	33.2%

Cohort Types

- A. Main Cohort: fall entering, first time at *reporting* college; "all students"
- B. Credential Seeking: earned 12 credits by end of year two
- C. First Time in College: fall entering, first time in college
- *Students could be in more than one cohort type.

Two-Year Progress Measures

These measures report milestones along the educational pathway and persistence/attainment outcomes by the end of a student's first two years at the college.

The persistence/attainment outcomes by the end of year two provide an early indicator of the cohort's performance. These outcomes are not exhaustive and will not sum to 100% of the students in the cohort. The outcomes are:

- Unduplicated
- Hierarchical
- Achieved by the end of two years
- Credentials earned at the reporting college

^{*}This college uses a grade of C to define success.